

RNA50C27AUS

CMOS System-Reset IC

R03DS0065EJ0200 Rev.2.00 Jul 03, 2012

Description

This IC facilitates complicated power-on and power-monitoring resets of microcomputers that require the 3.3-V and 1.8-V dual power supplies. It also facilitates change of delay time of reset signal by externally setting resistance and capacity for delay time. By employing complementary open-drain output, desired output such as open-drain output and CMOS output can be obtained.

Functions

3.3-V detection voltage : 2.7 V
 Accuracy of 3.3-V detection voltage : ±1.0%
 Hysteresis of 3.3-V detection voltage : 5% Typ.

• Open-drain/CMOS output

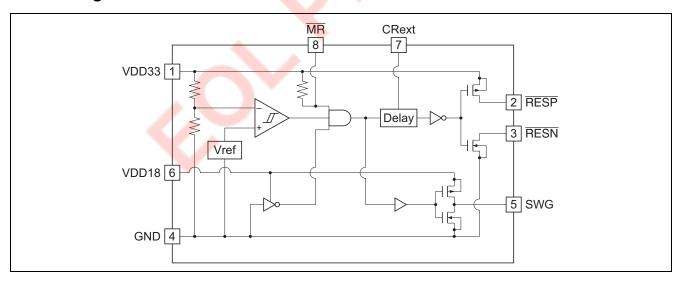
• 1.8-V PMOS drive output

Ultra-small SSOP-8 package

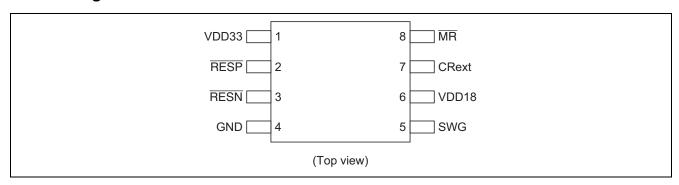
Ordering Information

			Package	Taping Abbreviation	Surface
Part Name	Package Type	Package Code	Abbreviation	(Quantity)	Treatment
RNA50C27AUSEL-E	SSOP-8	PVSP0008KA-A	US	EL (3,000 pcs / Reel)	E (Sn-Bi)

Block Diagram



Pin Arrangement



Pin Description

Pin No.	Pin Name	Function
1	VDD33	Input power supply pin for 3.3-V voltage. Recommended operating range is 2.7 to 3.6 V.
		Set the input voltage to 0.033 $V/\mu s$ or less when starting up.
2	RESP	Active-low reset signal output pin. By connecting to RESN pin, CMOS output can be used.
		If using open-drain, please connect pull-down resistor.
3	RESN	Active-low reset signal output pin. By connecting to RESP pin, CMOS output can be used.
		If using open-drain, please connect pull-up resistor.
4	GND	GND pin
5	SWG	External PMOS gate control signal to be set between 1.8-V power supply and 1.8-V voltage
		input of microcomputer.
6	VDD18	Input power supply pin for 1.8-V voltage. Recommended operating range is 1.65 to 3.6 V.
7	CRext	Connecting pin for Rext resistance and Cext capacity that determine the delay time of reset
		signal.
		3.3 k Ω or more is recommended for resistance. The delay time, t_{DLY} , is given by the
		following formula.
		$t_{DLY} = Cext \times Rext [s]$
8	MR	Pin to provide reset manually. MR pin is pulled-up to VDD33 through internal resistor.

Absolute Maximum Ratings

Item	Symbol	Ratings	Unit
Supply voltage	VDD33	4.6	V
	VDD18	4.6	
Input voltage	V _I	-0.3 to VDD33+0.3	V
Output voltage	Vo	-0.3 to VDD33+0.3	V
Input current	I _I	20	mA
Output current	I _O	25	mA
Supply current	I _{DD}	25	mA
Power dissipation	P _T	273	mW
Storage temperature	Tstg	-55 to +125	°C

Recommended Operating Conditions

Item	Symbol	Min	Тур	Max	Unit	Remarks
Supply voltage	VDD33	VTH33	_	3.6	V	
	VDD18	1.65	_	VDD33		
Input voltage	V_{MR}	0	_	VDD33	V	
Output voltage	Vo	0	_	VDD33	V	
	Voswg	0	_	VDD18		
External resistor	Rext	3.3	_		kΩ	VDD33 = 3.3 V
External capacitor	Cext	_	No limit			
Drivable capacitor	CL	_	2200		pF	SWG output
Operating temperature	Та	-40		85	°C	

Electrical Characteristics

DC Characteristics

 $(VDD33 = 3.3 \text{ V}, VDD18 = 1.8 \text{ V}, Ta = 25^{\circ}\text{C}, CRext:R = 10 \text{ k}\Omega)$

Item		Symbol	Min	Тур	Max	Unit	Test Conditions
Quiescent supply current		IDD33	0.75	1.5	4	μΑ	All outputs are open
		IDD18	0.25	0.5	2		
Detectio	n voltage	VTH33	Typ×0.99	2.7	Typ×1.01	V	
		VTH _H	1.2		_		
		VTH _L			0.55		
Detection voltage temperature dependency		∆Vth33 Vth⋅∆Ta	_	±100	_	ppm/°C	
Detectio	n voltage hysteresis	V _{HYS}	VTH33×3%	VTH33×5%	VTH33×8%	V	
MR	Low-level input voltage	V _{IL}	_	_	VTH33×0.25	V	
	High-level input voltage	V _{IH}	VTH33×0.75	_	_	V	
	internal pull-up resistance	R _{MR}	_	T.B.D.	_	kΩ	
CMOS	Low-level output current	I _{OL}	7.5	15	30	mA	V _O = 0.5 V
*1	High-level output current	I _{OH}	5	10	20		$V_0 = VDD33 - 0.5 V$
RESP	Output leakage current	I _{LEAK}			0.1	μΑ	RESN off
RESN	Output leakage current	I _{LEAK}			0.1	μΑ	RESP off
SWG	High-level output voltage	V _{OH}	1.7			V	V _O = open
	Output source current	Іон	1.5	3	6	mA	$V_0 = VDD33 - 0.5 V$
	Low-level output voltage	V _{OL}		-	0.1	V	V _O = open
	Output sink current	I _{OL}	0.2	0.35	0.55	mA	V _O = 0.5 V

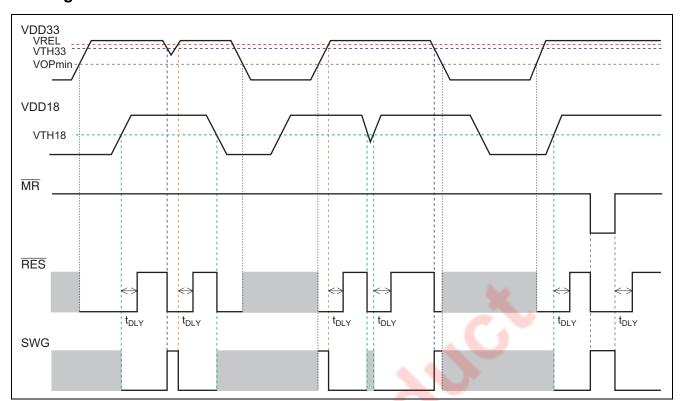
Note: When the voltage within $V_{IL} < V_{IN} < V_{IH}$ is applied to MR and VDD18 input by DC, oscillation may occur.

AC Characteristics

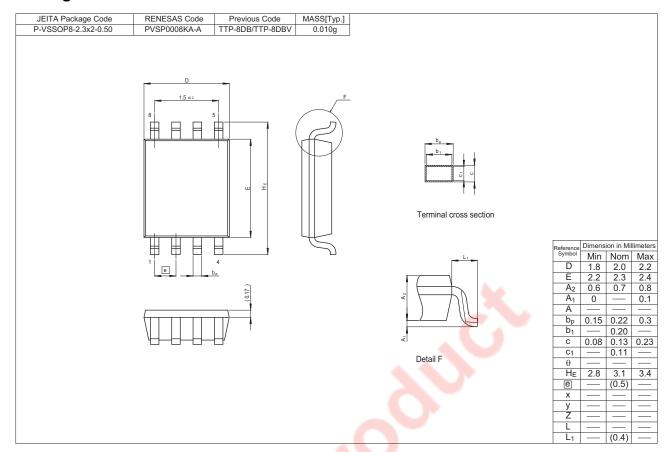
	Item	Symbol	Min	Тур	Max	Unit	Test Conditions
RESP	Propagation delay time	tp _{LH}		50	400	μS	$C_L = 15 pF,$
		tp _{HL}	_	5	T.B.D.		CRext:C = open
	Response time	t _r	_	5	T.B.D.	ns	C _L = 15 pF
		t _f	_	5	T.B.D.	μS	
RESN	Propagation delay time	tp _{LH}	_	50	400	μS	C _L = 15 pF, CRext:C = open
		tp _{HL}	_	1.5	T.B.D.		
	Response time	t _r	_	5	T.B.D.	μS	C _L = 15 pF
		t _f	_	5	T.B.D.	ns	
SWG	Propagation delay time	tp _{LH}	_	50	400	μS	C _L = 2200 pF
		tp _{HL}	T.B.D.	1.5	T.B.D.		
	Response time	t _r	T.B.D.	1.0	T.B.D.	μS	
		t _f	T.B.D.	7.6	T.B.D.		
Delay time		t _{DLY}	_	93	_	ms	CRext:C = 0.1 μF,
							$R = 1 M\Omega$

^{1.} When RESP output and RESN short out and CMOS output is used.

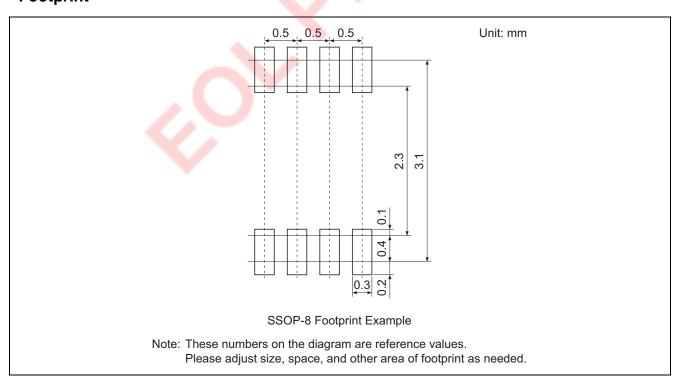
Timing Chart



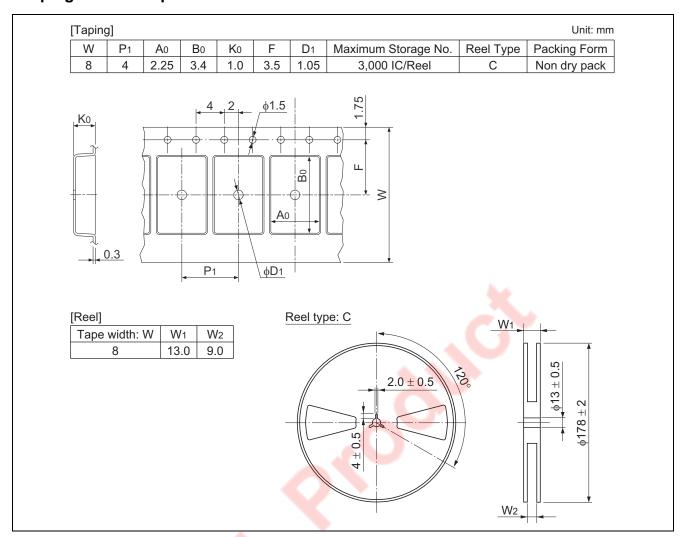
Package Dimensions



Footprint



Taping and Reel Specifications



Notice

- 1. Descriptions of circuits, software and other related information in this document are provided only to illustrate the operation of semiconductor products and application examples. You are fully responsible for the incorporation of these circuits, software, and information in the design of your equipment. Renesas Electronics assumes no responsibility for any losses incurred by you or third parties arising from the use of these circuits, software, or information,
- 2. Renesas Electronics has used reasonable care in preparing the information included in this document, but Renesas Electronics does not warrant that such information is error free. Renesas Electronics assumes no liability whatsoever for any damages incurred by you resulting from errors in or omissions from the information included herein.
- 3. Renesas Electronics does not assume any liability for infringement of patents, copyrights, or other intellectual property rights of third parties by or arising from the use of Renesas Electronics products or technical information described in this document. No license, express, implied or otherwise, is granted hereby under any patents, copyrights or other intellectual property rights of Renesas Electronics or
- 4. You should not alter, modify, copy, or otherwise misappropriate any Renesas Electronics product, whether in whole or in part. Renesas Electronics assumes no responsibility for any losses incurred by you or third parties arising from such alteration, modification, copy or otherwise misappropriation of Renesas Electronics product.
- 5. Renesas Electronics products are classified according to the following two quality grades: "Standard" and "High Quality". The recommended applications for each Renesas Electronics product depends on the product's quality grade, as indicated below.

"Standard": Computers; office equipment; communications equipment; test and measurement equipment; audio and visual equipment; home electronic appliances; machine tools; personal electronic equipment; and industrial robots etc.

"High Quality": Transportation equipment (automobiles, trains, ships, etc.); traffic control systems; anti-disaster systems; anti-crime systems; and safety equipment etc.

Renesas Electronics products are neither intended nor authorized for use in products or systems that may pose a direct threat to human life or bodily injury (artificial life support devices or systems, surgical implantations etc.), or may cause serious property damages (nuclear reactor control systems, military equipment etc.). You must check the quality grade of each Renesas Electronics product before using it in a particular application. You may not use any Renesas Electronics product for any application for which it is not intended. Renesas Electronics shall not be in any way liable for any damages or losses incurred by you or third parties arising from the use of any Renesas Electronics product for which the product is not intended by Renesas Electronics

- 6. You should use the Renesas Electronics products described in this document within the range specified by Renesas Electronics, especially with respect to the maximum rating, operating supply voltage range, movement power voltage range, heat radiation characteristics, installation and other product characteristics. Renesas Electronics shall have no liability for malfunctions or damages arising out of the use of Renesas Electronics products beyond such specified ranges.
- 7. Although Renesas Electronics endeavors to improve the quality and reliability of its products, semiconductor products have specific characteristics such as the occurrence of failure at a certain rate and malfunctions under certain use conditions. Further, Renesas Electronics products are not subject to radiation resistance design. Please be sure to implement safety measures to guard them against the possibility of physical injury, and injury or damage caused by fire in the event of the failure of a Renesas Electronics product, such as safety design for hardware and software including but not limited to redundancy, fire control and malfunction prevention, appropriate treatment for aging degradation or any other appropriate measures. Because the evaluation of microcomputer software alone is very difficult, please evaluate the safety of the final products or systems manufactured by you.
- 8. Please contact a Renesas Electronics sales office for details as to environmental matters such as the environmental compatibility of each Renesas Electronics product. Please use Renesas Electronics products in compliance with all applicable laws and regulations that regulate the inclusion or use of controlled substances, including without limitation, the EU RoHS Directive. Renesas Electronics assumes no liability for damages or losses occurring as a result of your noncompliance with applicable laws and regulations.
- 9. Renesas Electronics products and technology may not be used for or incorporated into any products or systems whose manufacture, use, or sale is prohibited under any applicable domestic or foreign laws or regulations. You should not use Renesas Electronics products or technology described in this document for any purpose relating to military applications or use by the military, including but not limited to the development of weapons of mass destruction. When exporting the Renesas Electronics products or technology described in this document, you should comply with the applicable export control laws and regulations and follow the procedures required by such laws and regulations.
- 10. It is the responsibility of the buyer or distributor of Renesas Electronics products, who distributes, disposes of, or otherwise places the product with a third party, to notify such third party in advance of the contents and conditions set forth in this document, Renesas Electronics assumes no responsibility for any losses incurred by you or third parties as a result of unauthorized use of Renesas Electronics products.
- 11. This document may not be reproduced or duplicated in any form, in whole or in part, without prior written consent of Renesas Electronics
- 12. Please contact a Renesas Electronics sales office if you have any questions regarding the information contained in this document or Renesas Electronics products, or if you have any other inquiries. (Note 1) "Renesas Electronics" as used in this document means Renesas Electronics Corporation and also includes its majority-owned subsidiaries.
- (Note 2) "Renesas Electronics product(s)" means any product developed or manufactured by or for Renesas Electronics



SALES OFFICES

Renesas Electronics Corporation

http://www.renesas.com

Refer to "http://www.renesas.com/" for the latest and detailed information

Renesas Electronics America Inc. 2880 Scott Boulevard Santa Clara, CA 95050-2554, U.S.A. Tel: +1-408-588-6000, Fax: +1-408-588-6130

Renesas Electronics Canada Limited
1101 Nicholson Road, Newmarket, Ontario L3Y 9C3, Canada Tel: +1-905-898-5441, Fax: +1-905-898-3220

Renesas Electronics Europe Limited
Dukes Meadow, Millboard Road, Bourne End, Buckinghamshire, SL8 5FH, U.K
Tel: +44-1628-585-109, Fax: +44-1628-585-900

Renesas Electronics Europe GmbH

Arcadiastrasse 10, 40472 Düsseldorf, Germany Tel: +49-211-65030, Fax: +49-211-6503-1327

Renesas Electronics (China) Co., Ltd. 7th Floor, Quantum Plaza, No.27 ZhiChunLu Ha Tel: +86-10-8235-1155, Fax: +86-10-8235-7679 i. nunLu Haidian District. Beiiing 100083. P.R.China

Renesas Electronics (Shanghai) Co., Ltd.
Unit 204, 205, AZIA Center, No.1233 Lujiazui Ring Rd., Pudong District, Shanghai 200120, China Tel: +86-21-5877-1818, Fax: +86-21-6887-7858 / -7898

Renesas Electronics Hong Kong Limited
Unit 1601-1613, 16/F., Tower 2, Grand Century Place, 193 Prince Edward Road West, Mongkok, Kowloon, Hong Kong
Tel: +852-2868-9318, Fax: +852 2869-9022/9044

Renesas Electronics Taiwan Co., Ltd. 13F, No. 363, Fu Shing North Road, Taipei, Taiwan Tel: +886-2-8175-9600, Fax: +886 2-8175-9670

Renesas Electronics Singapore Pte. Ltd. 1 harbourFront Avenue, #06-10, keppel Bay Tower, Singapore 098632 Tel: +65-6213-0200, Fax: +65-6278-8001

Renesas Electronics Malaysia Sdn.Bhd.

тинивова специонизь манаузна эцп. Бли.
Unit 906, Block B, Menara Amcorp, Amcorp Trade Centre, No. 18, Jln Persiaran Barat, 46050 Petaling Jaya, Selangor Darul Ehsan, Malaysia Tel: +60-3-7955-9390, Fax: +60-3-7955-9510

Renesas Electronics Korea Co., Ltd. 11F., Samik Lavied' or Bldg., 720-2 Yeoksam-Dong, Kangnam-Ku, Seoul 135-080, Korea Tel: 482-2-558-3737, Fax: 482-2-558-5141